

HARDWARE / SPECIFICATIONS / FEATURES / ACCESSORIES

Large Premium ConsoleWall Mount Standard ConsoleImage: Standard Console</

Compact Standard Console



Features	
Power Requirements	115/230V, 15 amp*, 50/60 Hz, 1 ph †
Monitor Class	24", 27", or 32" Widescreen LCD (Optional)
Printer Drawer	Yes - Standard (Except WA520E)
Console-top Storage and Charging	Yes - Standard (Large Cabinets Only)
Color Ink Jet Printer	Optional
Steering Wheel Holder	Yes - Standard
Brake Pedal Depressor	Yes - Standard
Wireless Remote	Standard / Optional on WA560E / 520E
Internet Connection	Hardwire or Wireless, 10+ mbps up and down.

Continued on Reverse



For aligner information visit: www.hunter.com/alignment Because of continuing technological advancements, specifications, models and options are subject to change without notice.

For general inquiries visit: www.hunter.com

WinAlign[®] WA600 / WA500 Series Consoles



SENSOR COMMUNICATION and STORAGE COMPATIBILITY

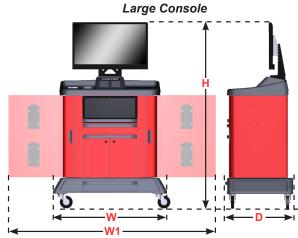
	DSP760T	DSP740T	DSP506T	HE421	HS421	HS401	DSP600	DSP700	DSP500
WinAlign [®] Version Required*	V14.2	V14.2	V14.1	V14.1	V14.1	V14.1	V14.1	V14.1	V14.1
Sensor Communications Support	Ø	Ø	S	S	Ø	Ø	Ø	Ø	Ø
Sensor Storage Support	Ø	Ø		Ø	Ø	Ø		Ø	
	Heavy Duty Sensors			Light Duty Sensors					

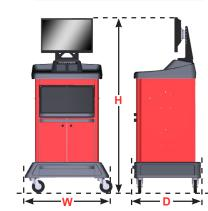
CONSOLE CONFIGURATIONS

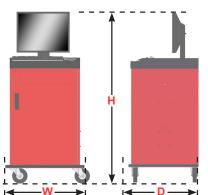
	WA680E	WA670E	WA570E	WA560E	WA520E
Large Cabinet	S				
Compact Cabinet		S	Ø	Ø	
Column/Wall-mount					Ø
Economy Console					
LCD (When Equipped)	32 in. Widescreen	27 in. Widescreen	24 in. Widescreen	24 in. Widescreen	24 in. Widescreen
Width (W)	1092 mm 43 in.	813 mm 32 in.	813 mm 32 in.	813 mm 32 in.	775 mm 30.5 in
Open Width (<mark>W1</mark>)	2019 mm 79.5 in.	-	-	-	-
Height (<mark>H</mark>)	1778 - 1842 mm 70 - 72.5 in.	1740 - 1803 mm 68.5 - 71 in.	1651 - 1727 mm ^{65 - 68 in.}	1651 - 1727 mm _{65 - 68 in.}	1067 mm 42 in.
Depth (<mark>D</mark>)	635 mm 25 in.	635 mm 25 in.	635 mm 25 in.	635 mm 25 in.	597 mm 23.5 in
Shipping Weight	245 kg 541 lbs.	192 kg 424 lbs.	178 kg 394 lbs.	176 kg 388 lbs.	107 kg 236 lbs.

Space consideration for storage of accessories and targets: For large and compact consoles, add 254 mm (10 inches) to depth for accessories. Optional rear storage will require at least 406 mm (16 inches) behind console.

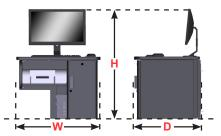
If mounting two DSP700T sensors and mini adaptors, add 813 mm (32 inches) to width and 254 mm (10 inches) to depth (front). If mounting four DSP700T sensors and adaptors, add 813 mm (32 inches) to width, 254 mm (10 inches) to depth (front) and 305 mm (12 inches) to depth (rear). Large Console Compact Console Economy Console







Column / Wall Console



For aligner information visit: www.hunter.com/alignment

For general inquiries visit: www.hunter.com Because of continuing technological advancements, specifications, models and options are subject to change without notice.

Form 7403-TE, 10-23 Supersedes Form 7403-TE, 07-21 Copyright © 2017- 2023, Hunter Engineering Company